

FEATURES:

- Switching capacity 16A
- Small size suitable for high density mounting
- PC board mounting
- UL/CUL certified

E197852

RoHS Compliant

CONTACT DATA

Contact Arrangement	1A = SPST N.O.
	1C = SPDT
	2A = DPST N.O.
	2C = DPDT
Contact Rating	1A & 1C: 10A @ 250VAC
_	1A & 1C: 16A @ 250VAC
	2A & 2C: 5A @ 220VAC
	1hp, 250VAC; 1/2hp, 125VAC; TV-5, 120VAC
Contact Resistance	< 50 milliohms initial
Contact Material	AgCdO
Maximum Switching Power	480W, 4000VA
Maximum Switching Voltage	380VAC, 110VDC
Maximum Switching Current	16A

COIL DATA

Coil Voltage VDC		$\begin{array}{c} \text{Coil Resistance} \\ \Omega \pm 10\% \end{array}$		Pick Up Voltage VDC (max)	Release Voltage VDC (min)	Coil Power W	Operate Time ms	Release Time ms
				75%	10%			
Rated	Max.	.53W	.80W	of rated voltage	of rated voltage			
3	3.9	17	11	2.25	0.3			
5	6.5	47	31	3.75	0.5			
6	7.8	68	45	4.50	0.6			
9	11.7	153	101	6.75	0.9	.53	10	5
12	15.6	272	180	9.00	1.2	.80		
15	23.4	425	319	11.30	1.5			
24	31.2	1087	720	18.00	2.4			

CAUTION:

- 1. The use of any coil voltage less than the rated coil voltage may compromise the operation of the relay.
- 2. Pickup and release voltages are for test purposes only and are not to be used as design criteria.

GENERAL DATA

Electrical Life @ rated load	100K cycles, typical
Mechanical Life	10M cycles, typical
Insulation Resistance	100MΩ min @ 500VDC
Dielectric Strength, Coil to Contact	5000V rms min. @ sea level
Contact to Contact	2000V rms min. @ sea level
Shock Resistance	500m/s ² for 11ms
Vibration Resistance	1.50mm double amplitude 10-40Hz
Operating Temperature	-40°C to + 85°C
Storage Temperature	-40°C to + 155°C
Solderability	260°C for 5s
Weight	20g



29.0 x 12.7 x 26.0 mm

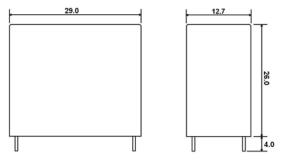




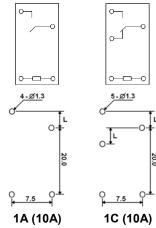
ORDERING INFORMATION

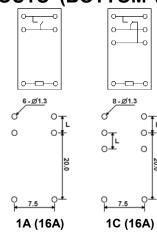
1. Series: J114	J114	1C	S	16	12VDC	5.0	.53
2.Contact Arrangement: 1A = SPST N.O. 1C = SPDT 2A = DPST N.O. 2C = DPDT							
3. Sealing Options: S = Sealed							
 4. Contact Rating: 5 = 5A (2A & 2C contact arrangemen 10 = 10A (1A & 1C contact arrangemen 16 = 16A (1A & 1C contact arrangemen 5. Coil Voltage: 3VDC **Only available with 1 Pole 5VDC **Only available with 1 Pole 6VDC 9VDC 12VDC 15VDC 24VDC 	nt only) nt only) Versions						
6. Terminal Spacing (L Dimension): 3.5 = 3.5mm **Only available in 10A vers 5.0 = 5.0mm **Not available in 10A vers							
7. Coil Power: .53 = .53W .80 = .80W							

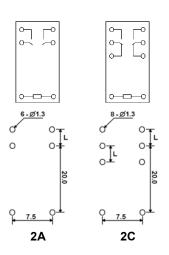
DIMENSIONS (Units = mm)



SCHEMATICS & PC LAYOUTS (BOTTOM VIEWS)







www.citrelay.com phone - 763.535.2339 fax - 763.535.2194